CAMBRIDGE ING Z ELEV

LU/LA Elevator Limited-Use/Limited-Application

The Cambridge Elevating Limited-Use / Limited-Application Elevator is designed to service schools, libraries, low rise commercial buildings, churches and multi-family housing. It provides the functionality of a commercial elevator with the elegant options of a residential elevator. Offering various finishes and different door systems allows your elevator to blend into the surrounding decor. Using a stateof-the-art hydraulic drive system and controls, our LU/LA provides safe, reliable, smooth and quiet operation.

STANDARD FEATURES

- ASME A17.1-2007 / CSA B44-07 Code Compliance
- Automatic or key control
- Commercial fixtures & controls
- A Braille/Tactile controls
- Illuminated push buttons
- Emergency lighting
- Reinforced, structural steel sling
- Rigid cab construction
- A Fire rated sliding hoistway doors
- A Fire rated laminate wall panels
- Self-levelina
- Stainless steel handrail
- Emergency stop alarm
- Line rupture valve
- Emergency lowering/battery back-up system
- A Hands free ADA phone
- A 24 month limited warranty
- Superior installation & technical support

OPTIONAL FEATURES

- A Thru-cab or 90 degree cab configurations
- Optional fire-rated cab gates
- A Power operated swing doors
- Stainless steel & colored laminate interior finishes
- ▲ License/certificate frame



1261 Industrial Rd • Cambridge, ON • N3H 4W3 • (tf) 1.800.565.3579 • (p) 519.653.4222 • (f) 519.653.9927

www.cambridgeelevating.com

ELEVETING

LU/LA SPECIFICATIONS

Power Supply 220V, 30 Amp, Single Phase, 60 HZ

Drive Type 2:1 Hydraulic Cylinder

Rated Load 1,400 lbs weight capacity

Cab Size Up to 18 square feet (custom sizes available)

Cab Height 86" standard cab height (custom heights available)

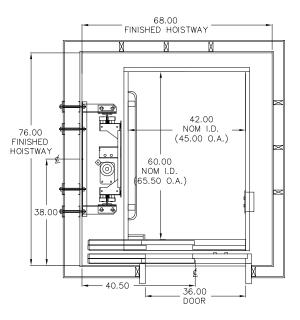
THRU CAB CONFIGURATION

Travel Speed Rated speed of 30 feet/minute

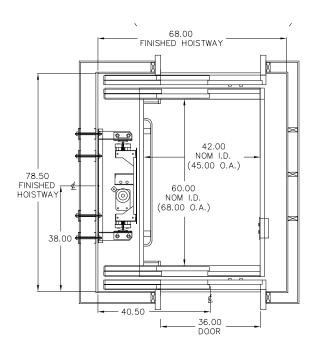
Travel Height Up to 25 feet of travel

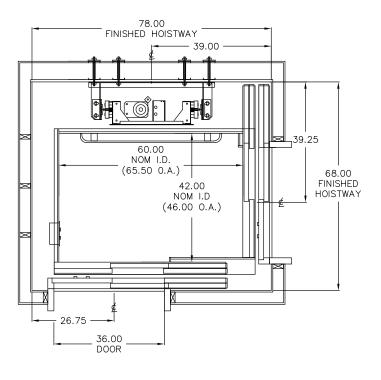
LU/LA Elevator Limited-Use/Limited-Application

INLINE CAB CONFIGURATION



90 DEGREE CAB CONFIGURATION





1261 Industrial Rd • Cambridge, ON • N3H 4W3 • (tf) 1.800.565.3579 • (p) 519.653.4222 • (f) 519.653.9927 www.cambridgeelevating.com