



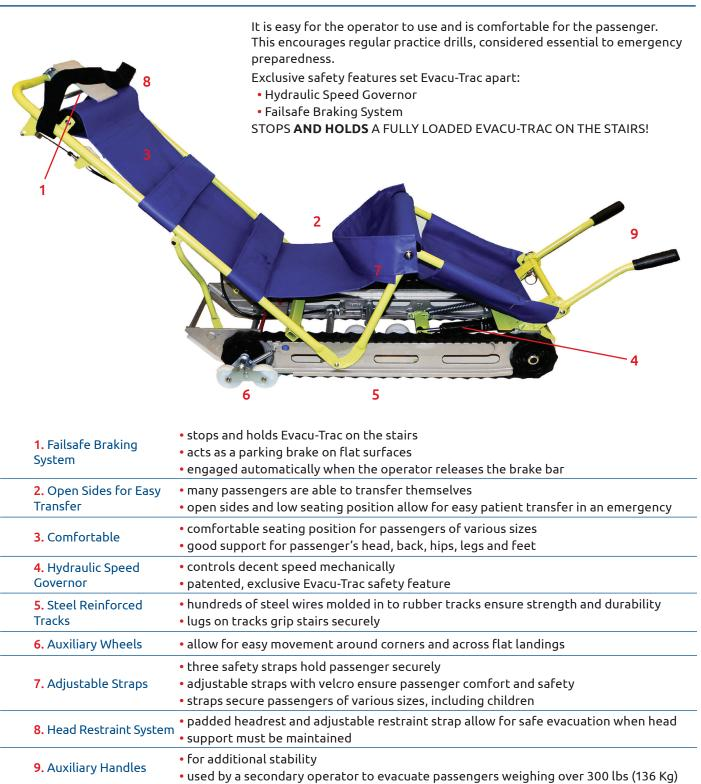
Evacu-Trac

Emergency Evacuation Chair



Technical Information

The Evacu-Trac is simply the best evacuation chair on the market today.



Specifications & Dimensions

Specifications

Capacity	180kgs/400lbs
Speed	0.8m(2.6ft)/sec
Stair Angle	40° Max.
Weight	24kgs/53lbs

Dimensions

Size Open

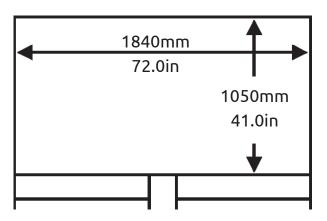
Length	1303mm/51.3in
Width	425mm/16.8in
Height	820mm/32.3in

Size Folded

Length	1106mm/43.5in
Width	425mm/16.8in
Height	270mm/10.6in

Clearances

The diagram below shows typical clearances required on turnback stairways. Actual requirements may vary depending on stairway configuration.



Storage Cabinet



Protect your Evacu-Trac, as you would any other important life-safety equipment, by storing it in a steel storage cabinet located near the top of the stairway. Designed to hold a single Evacu-Trac, the storage cabinet includes graphics clearly identifying the contents.

Dimensions


Height	1150mm/45.3in
Width	510mm/20.0in
Depth	280mm/11.0in





Garaventa Lift

PO Box 1769 \cdot Blaine, WA \cdot 98231-1769 \cdot USA **T** 604 594 0422 · **T** 866 824 8314 (toll free North America) **E** productinfo@evacutrac.com · **I** www.evacutrac.com



© Garaventa Lift. As we are continuously improving our products, specifications outlined in this brochure are subject to change without notice.



Printed in Canada 15804-L-PB-EN